## F U S E

lighting



# LONDON LANTERN

LIGHT ANTIQUE BRASS WITH SMOKE GLASS SHADE

### LONDON LANTERN

#### 6042 L

HEIGHT: APPROX. 8" (20.3 CM)

BASE: 1/2" H X 8" SQ (1.3 H X 20.3 SQ)

SHADE: 7 1/2"H X APPROX 7" SQ

(19.0 H X 17.8 SQ)

WIRING: 1 MEDIUM-BASE SOCKET WITH IN-LINE HI/LO SWITCH, 60 WATT

MAX.

RECOMMENDED BULB: 60 WATT EDISON STYLE 'SQUIRREL CAGE' BULB

CORD LENGTH: 96" PROVIDED. PLEASE SPECIFY AT TIME OF PURCHASE FOR ADDITIONAL LENGTH (UPCHARGE)

#### **METAL FINISHES**

BRUSHED BRASS
LIGHT ANTIQUE BRASS
DARK ANTIQUE BRASS
MATTE BRASS
POLISHED NICKEL
SATIN NICKEL
OIL RUBBED BRONZE
GLOSS WHITE POWDER COAT

MATTE BLACK POWDER COAT PATINATED STEEL

#### **GLASS SHADES**

COLOR (CHOOSE ONE)

CLEAR
BLUE
CERULEAN
SMOKE

TEXTURE (CHOOSE ONE)

SMOOTH
CRACKLED
FROSTED (INSIDE)

NOTES:

ALL SHADES ARE HAND-BLOWN AND WILL VARY IN SIZE AND THICKNESS.
FROSTED FINISH WILL LIGHTEN COLOR

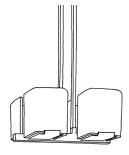


8, 10 & 12 LIGHT CHANDELIER

5042A (8 LIGHT CHANDELIER)5042B (10 LIGHT CHANDELIER)5042C (12 LIGHT CHANDELIER)



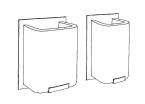
2-LIGHT PENDANT 4042A



4- LIGHT PENDANT 4042B



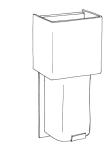
CEILING MOUNT 4042A




SCONCE & MINI SCONCE

9042 (SCONCE)

9042 MINI (MINI SCONCE)



SCONCE W/ SHADE 9042 SH



fuselighting.com

© COPYRIGHT FUSE LIGHTING. ALL RIGHTS RESERVED.