



# LONDON CHANDELIER

10-LIGHT - POLISHED NICKEL WITH CLEAR GLASS SHADES

© 2000-2020 FUSE LIGHTING. All Rights Reserved.

# LONDON CHANDELIER

# 8-LIGHT 5042A

(24.8 CM)
(104.1 CM)
(20.3 CM)

OAH: 38" (96.5 CM)

CEILING CANOPY: 39" W X 4 3/4" D (99.0 W X 12.0 D)

WEIGHT: APPROX. 60 LBS.

WIRING: 8 CANDELABRA-BASE SOCKETS, 60 WATT MAX. EACH

RECOMMENDED BULBS: CLEAR T-6

#### 10-LIGHT 50428

HEIGHT: 9 3/4"	(24.8 CM)
WIDTH: 51 1/2"	(130.8 CM)
DEPTH: APPROX. 8"	(20.3 CM)
OAH: 38"	(96.5 CM)
CEILING CANOPY: 49 1/2" W	/ X 4 ³/4" D

(125.7 W X 12.0 D)

WEIGHT: APPROX. 80 LBS.

WIRING: 10 CANDELABRA-BASE SOCKETS, 60 WATT MAX. EACH

RECOMMENDED BULBS: CLEAR T-6

#### 12-LIGHT 5042C

HEIGHT: 9 3/4"	(24.8 CM)
WIDTH: 62"	(157.5 CM)
DEPTH: APPROX. 8"	(20.3 CM)
OAH: 38"	(96.5 CM)

CEILING CANOPY: 60" W X 4 3/4" D (152.4 W X 12.0 D)

WEIGHT: APPROX. 100 LBS.

WIRING: 12 CANDELABRA-BASE SOCKETS, 40 WATT MAX. EACH. NO MORE THAN 600 WATTS TOTAL.

RECOMMENDED BULBS: CLEAR T-6

# METAL FINISHES

BRUSHED BRASS LIGHT ANTIQUE BRASS DARK ANTIQUE BRASS MATTE BRASS POLISHED NICKEL SATIN NICKEL OIL RUBBED BRONZE GLOSS WHITE POWDER COAT MATTE BLACK POWDER COAT PATINATED STEEL

# **GLASS SHADES**

COLOR (CHOOSE ONE) CLEAR BLUE CERULEAN SMOKE

TEXTURE (CHOOSE ONE) SMOOTH CRACKLED FROSTED (INSIDE)

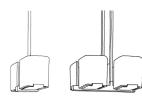
#### NOTES:

GLASS SHADES ARE HAND-BLOWN AND WILL VARY IN SIZE AND THICKNESS. FROSTED FINISH WILL LIGHTEN COLOR

MINERAL SHADES ALABASTER

### NOTE:

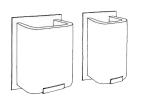
ALABASTER SHADES ARE CARVED FROM A SOLID BLOCK OF STONE AND WILL VARY IN COLOR AND VEINING.



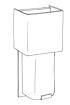
2 & 4-LIGHT PENDANT 40428 (2-LIGHT PENDANT) 40428 (4-LIGHT PENDANT)



200 Lexington Avenue Suite 1210 New York, NY 10016 212.684.0070 Fax.212.684.0776 www.dennismiller.com



SCONCE & MINI SCONCE 9042 (SCONCE) 9042 MINI (MINI SCONCE)



SCONCE W/ SHADE 9042 SH





6042 L



CEILING MOUNT

fuselighting.com

© Copyright fuse lighting. All rights reserved.