

# ATELIER PURCELL

**COLLECTIONS 2020** 

Founder of his eponymous London, Los Angeles and New York City based global architectural interiors practice, Alexander Purcell Rodrigues was first driven to launch the Atelier Purcell furniture and lighting collection to grant new life to the bespoke designs he had created for his projects. "The ability to refine and iterate design ideas more rapidly brings a playfulness to creating furniture - the constraints of architectural construction don't apply," he says.

"The monolithic Seismic cocktail table, for example, is the love child of antique granite and cutting-edge CNC marble fabrication. The Horta console's sinuous legs marry bronze investment casting with generative design and 3-D printing. "We pair cutting-edge technology with ancient handcraft techniques to define a new language of form," says Alexander Purcell Rodrigues.

The son of a graphic designer and a businessman, he was predisposed to creative entrepreneurial pursuits. He remembers disassembling his toys as a child to "get to the bottom of how things were made, what was inside them, and how they worked." From the start, he says, "It was about the process of creation, the making." Purcell Rodrigues went on to study architecture at Cambridge and worked for the iconic Richard Rogers Partnership. He founded his own firm in 2009, becoming known for stylish residences and hotels, and expanded into furniture design, collaborating on products with Holly Hunt, Promemoria, Link Outdoor, De Castelli, and other luxury brands.

He launched Atelier Purcell in 2019 to give form to his personal vision and to experiment with innovative technologies with the aspiration to create heirlooms of the future. The collection features beautiful material pairings-solid brass and eucalyptus, stainless steel and oak, bronze and marble-and processes both digital and analog. To create the Khepera Bench leg, for example, an initial computer model evolves into a physical sample through additive or subtractive manufacturing technology. This article is then diligently finessed and from it a pattern is taken to the create the wax parts for casting. "Then, from the rough ceramic mold," he notes, "an exquisite object materializes ready for hand finishing and patina."

Purcell Rodrigues says of his dual career, "A furniture concept can come from an architectural project—which is a more extended dialogue, trying to navigate a narrative as you move through a space—or can be sparked by the negative shapes in a shadow cast across the floor. Inspiration comes from many sources but what I really enjoy is the reciprocity that can be achieved between the spaces we create and the objects we craft.



# EUROPE

# LONDON

ATELIER PURCELL 87 Notting Hill Gate London W11 3JZ tel. +1 212-684-0070 email info@atelierpurcell.com

# NORTH AMERICA

# NEW YORK

ATELIER PURCELL at DENNIS MILLER ASSOCIATES 200 Lexington Ave Suite 1210, New York, NY 10016 tel. +1 212-684-0070 www.dennismiller.com

#### SAN FRANCISCO

### ATELIER PURCELL at DE SOUSE HUGHES Two Henry Adams St Suite 320, San Francisco, CA 94103 tel. +1 415-626-6883 www.desousahughes.com

#### LOS ANGELES

ATELIER PURCELL at THOMAS LAVIN Pacific Design Center 8687 Melrose Avenue, Suite B310 West Hollywood, California 90069 tel. +1 310-278-2456 www.thomaslavin.com

# ATELIER PURCELL

at THOMAS LAVIN Laguna Design Center 23811 Aliso Creek Road, Suite 139 Laguna Niguel, California 92677 tel. +1 310-278-2456 www.thomaslavin.com

#### DENVER

ATELIER PURCELL at M.O.D. 601 SOUITH Broadway, Suite W, Denver, CO 80209 tel. +1 720-484-4367 www.mod.design



#### SHOWROOMS

#### COSTAE VERAE TRAY & SUPPLEMENT DISPENSER

Tamni Marble, created for Wallpaper\* Handmade







**KLIPPEN SOFA** 

Dark Walnut Feet





### AARE SCONCE | KLIPPEN LOUNGE CHAIR

Aare Sconce Available In Europe Only | Dark Bronze Legs

KLIPPEN LOUNGE CHAIR



KLIPPEN LOUNGE CHAIR




TUYA DRINK TABLE
Constellation Black Marble Top | Brushed Nickel Base

TUYA DRINK TABLE

Ashen Cerused Oak Top | Light Bronze Base









ELYSIAN LARGE MARBLE DINING TABLE

Custom Invisible Grey Marble Top | Galaxy Lacquer Base







KHEPERA MEDIUM BENCH

GAZELLE BENCH

AP Smooth Leather O1108 | Dark Bronze Legs

AP Tipped Leather 2002-1120 | Light Bronze Patina Legs



GAZELLE DINING CHAIR

AP Smooth Leather O4143 | Obsidian Legs

GAZELLE LOUNGE CHAIR

Obsidian Legs







KHEPERA CONSOLE Aged Oak | Light Bronze Patina Legs



KHEPERA CONSOLE

Carbon Walnut | Light Bronze Patina Legs




VISTA LOUNGE CHAIR

VISTA LOUNGE CHAIR

Dark Bronze Patina Legs

Stainless Steel Legs






VISTA LOUNGE CHAIR

HORTA THREE LEG CONSOLE

Nero Marquina Top | Light Bronze Patina Legs

Light Bronze Patina Legs



HORTA CONSOLE LEG DETAIL

Nero Marquina Top | Light Bronze Patina Legs







PHALANX SOFA & TRAYS

PHALANX SOFA & TRAY

AP Tipped Leather 2002-3000 | Light Bronze Patina Feet | Natural Walnut Trays

AP Tipped Leather 2002-3000 | Light Bronze Patina Feet | Natural Walnut Trays





ATHENA CONSOLE

ATHENA CONSOLE Nero Marquina Marble Top | Light Bronze Patina Base

Nero Marquina Marble Top | Light Bronze Patina Base





PADUS DINING HOST CHAIR

AP Tipped Leather 2002-1190 | Light Bronze Base

PADUS DINING SIDE CHAIR

Brushed Brass Base










CASCADE COFFEE TABLE Invisible Grey Marble | Onyx Cerused Oak

nvisible Grey Marble | Onyx Cerused Oa





#### BIAS HOODED BED | AEGIALIA LARGE SIDE TABLE | WESLEY SCONCE

AEGIALIA SMALL SIDE TABLE

Carbon Walnut | Light Bronze

Bias Hooded Bed: Espresso Cerused Oak | Aegialia Large Side Table: Espresso Cerused Oak & Light Bronze







### NYMPH SIDE TABLES

BIAS LARGE HOODED CHAIR

Small: Natural Walnut | Large: Nero Marquina Top & Dark Walnut Base

Natural Walnut



BIAS BEDSIDE TABLE

Ashen Cerused Oak

**BIAS SIDE TABLE** 

Natural Walnut

BIAS SLED, BIAS SOFA AND LARGE OTTOMAN WITH TRAYS All Natural Walnut





BIAS SOFA All Natural Walnut BIAS LOUNGE CHAIR & OTTOMAN WITH TRAY

All Natural Walnut



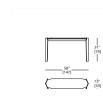
#### AEGIALIA SIDE TABLES

TOP & SIDE Lacquer, Standard Wood, Premium Wood, High Build Polished Top Coat BASE Standard Metal, Hand Patinated Metal

# 

#### ATHENA CONSOLE

TOP Lacquer, Standard Wood, Premium Wood, High Build Polished Top Coat, Marble, Custom Stone BASE Brushed or Polished Aluminium, Hand Patinated Metal



#### BIAS DINING CHAIR

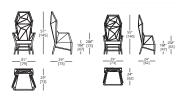
-13" [33]

LEGS Lacquer, Standard Wood COM Required: 5 yd COL Required: 140 ft<sup>2</sup>



# BIAS HOODED CHAIR

LEGS & FRAME Lacquer, Standard Wood COM Required: 8 yd COL Required: 160 ft<sup>2</sup>



#### BIAS SLED

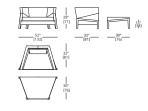
LEGS Lacquer, Standard Wood COM Required: 4 yd COL Required: 72 ft<sup>2</sup>





#### **BIAS LOUNGE CHAIR & OTTOMAN**

LEGS & FRAME Lacquer, Standard Wood LOUNGE CHAIR COM Required: 9 yd COL Required: 162 ft<sup>2</sup> OTTOMAN COM Required: 3 yd COL Required: 54 ft<sup>2</sup> TRAYS Lacquer, Standard Wood













### **BIAS SOFA & OTTOMAN**

LEGS & FRAME Lacquer, Standard Wood SOFA COM Required: 15 yd COL Required: 270 ft<sup>2</sup> OTTOMAN COM Required: 5 yd COL Required: 90 ft<sup>2</sup> TRAYS Lacquer, Standard Wood



### BIAS SIDE TABLE

FINISH Lacquer, Standard Wood, Premium Wood, High Build Polished Top Coat



### BIAS BEDSIDE TABLE

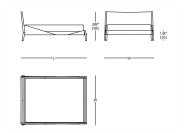
FINISH Lacquer, Standard Wood, Premium Wood, High Build Polished Top Coat





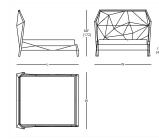
# BIAS BED

FRAME Lacquer, Standard Wood QUEEN COM Required: 7 yd COL Required: 126 ft<sup>2</sup> KING or CALIFORNIAN KING COM Required: 7.5 yd COL Required: 135 ft<sup>2</sup> For full dimension tab please consult our website or contact our sale representative





LEGS & FRAME Lacquer, Standard Wood QUEEN COM Required: 13.5 yd COL Required: 243 ft<sup>2</sup> KING or CALIFORNIAN KING COM Required: 14.5 yd COL Required: 261 ft<sup>2</sup> For full dimension tab please consult our website or contact our sale representative



### BOW COFFEE TABLE

### TOP

Lacquer, Standard Wood, High Build Polished Top Coat, Marble, Custom Stone BASE Standard Metal

> 12/1 \_\_\_\_\_34"\_\_\_\_











### CASCADE COFFEE TABLES

CENTER INSERT Lacquer, Standard Wood, Premium Wood, High Build Polished Top Coat, Marble TOP & BASE Lacquer, Standard Wood CLASP SOFA

COM Required: 15 yd COL Required: 270 ft<sup>2</sup>







CLASP LOUNGE CHAIR

COM Required: 8 yd COL Required: 144 ft<sup>2</sup>



### ELYSIAN WOOD DINING TABLE

TOP Lacquer, Standard Wood, Premium Wood, High Build Polished Top Coat BASE Lacquer, Standard Wood

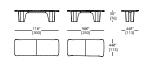
30"

-44X"-





TOP Marble (contact show room for available options), Custom Stone BASE Lacquer, Standard Wood

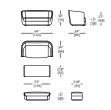






### CLASP LOVESEAT & OTTOMAN

LOVE SEAT COM Required: 14 yd COL Required: 252 ft<sup>2</sup> OTTOMAN COM Required: 4 yd COL Required: 72 ft<sup>2</sup>









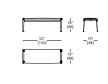
### GAZELLE DINING CHAIR

LEGS Standard Metal COM Required: 3 yd COL Required: 54 ft<sup>2</sup>

# GAZELLE BENCH

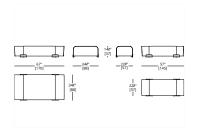
LEGS Standard Metal COM Required: 3 yd COL Required: 54 ft<sup>2</sup>







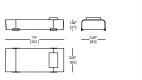
FEET Standard Metal, Hand Patinated Metal BENCH COM Required: Ends 4 yd Center 2.5 yd COL Required: Ends 72 ft<sup>2</sup> Center 45 ft<sup>2</sup> SMALL BENCH COM Required: Ends 3 yd Center 2 yd COL Required: Ends 54 ft<sup>2</sup> Center 36 ft<sup>2</sup>





### HALO DAY BED

FEET Standard Metal, Hand Patinated Metal DAY BED COM Required: Ends 4 yd Center 3 yd COL Required: Ends 72 ft<sup>2</sup> Center 54 ft<sup>2</sup> HEADREST COM Required: 1 yd COL Required: 18 ft<sup>2</sup>







### GAZELLE FOOT STOOL

LEGS Standard Metal FOOT STOOL COM Required: 2 yd COL Required: 36 ft<sup>2</sup>

-24X"-





# $\begin{array}{|c|c|c|c|c|} & & & & & & & & \\ & & & & & & & \\ & & & & & & \\ & & & & & & \\ & & & & & & \\ & & & & & & \\ & & & & & & \\ & & & & & & \\ & & & & & & \\ & & & & & & \\ & & & & & & \\ & & & & & & \\ & & & & & & \\ & & & & & & \\ & & & & & & \\ & & & & & & \\ & & & & & & \\ & & & & & & \\ & & & & & & \\ & & & & & & \\ & & & & & & \\ & & & & & & \\ & & & & & & \\ & & & & & & \\ & & & & & & \\ & & & & & & \\ & & & & & & \\ & & & & & & \\ & & & & & & \\ & & & & & & \\ & & & & & & \\ & & & & & & \\ & & & & & & \\ & & & & & & \\ & & & & & & \\ & & & & & & \\ & & & & & & \\ & & & & & & \\ & & & & & & \\ & & & & & & \\ & & & & & & \\ & & & & & & \\ & & & & & & \\ & & & & & & \\ & & & & & & \\ & & & & & & \\ & & & & & & \\ & & & & & & \\ & & & & & & \\ & & & & & & \\ & & & & & & \\ & & & & & & \\ & & & & & & \\ & & & & & & \\ & & & & & & \\ & & & & & & \\ & & & & & & \\ & & & & & & \\ & & & & & & \\ & & & & & & \\ & & & & & & \\ & & & & & & \\ & & & & & & \\ & & & & & & \\ & & & & & & \\ & & & & & & \\ & & & & & & \\ & & & & & & \\ & & & & & & \\ & & & & & & \\ & & & & & & \\ & & & & & & \\ & & & & & & \\ & & & & & & \\ & & & & & & \\ & & & & & & \\ & & & & & & \\ & & & & & & \\ & & & & & & \\ & & & & & & \\ & & & & & & \\ & & & & & & \\ & & & & & & \\ & & & & & & \\ & & & & & & \\ & & & & & & \\ & & & & & & \\ & & & & & & \\ & & & & & & \\ & & & & & & \\ & & & & & & \\ & & & & & & \\ & & & & & & \\ & & & & & & \\ & & & & & & \\ & & & & & & \\ & & & & & & \\ & & & & & & \\ & & & & & & \\ & & & & & & \\ & & & & & & \\ & & & & & & \\ & & & & & & \\ & & & & & & \\ & & & & & & \\ & & & & & & \\ & & & & & & \\ & & & & & & \\ & & & & & & \\ & & & & & & \\ & & & & & & \\ & & & & & & \\ & & & & & & \\ & & & & & & \\ & & & & & & \\ & & & & & & \\ & & & & & & \\ & & & & & & \\ & & & & & & \\ & & & & & & \\ & & & & & & \\ & & & & & & \\ & & & & & & \\ & & & & & & \\ & & & & & & \\ & & & & & & \\ & & & & & & \\ & & & & & & \\ & & & & & & \\ & & & & & & \\ & & & & & & \\ & & & & & & \\ & & & & & & \\ & & & & & & \\ & & & & & & \\ & & & & & & \\ & & & & & & \\ & & & & & & & \\ & & & & & & \\ & & & & & & & \\ & & & & & & \\ & & & & & & \\ & & & & & & \\ & & & & & & \\ &$ GAZELLE LOUNGE CHAIR

# LEGS Standard Metal LOUNGE CHAIR

COM Required: 4 yd COL Required: 72 ft<sup>2</sup>

### HORTA THREE LEG CONSOLE

TOP Marble (contact showroom for available options), Custom Stone FEET Hand Patinated Metal



### HORTA SINGLE LEG CONSOLE

TOP Marble (contact showroom for available options), Custom Stone FEET Hand Patinated Metal



### KHEPERA SMALL BENCH

LEGS Hand Patinated Metal, Brushed Nickel, Brushed or Polished Brass COM Required: 2.5 yd COL Required: 45 ft<sup>2</sup>





# KHEPERA MEDIUM BENCH

LEGS Hand Patinated Metal, Brushed Nickel, Brushed or Polished Brass COM Required: 3 yd COL Required: 54 ft<sup>2</sup>





### KHEPERA LARGE BENCH

LEGS Hand Patinated Metal, Brushed Nickel, Brushed or Polished Brass COM Required: 3.5 yd COL Required: 63 ft<sup>2</sup>

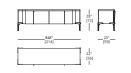




# FEET:

Hand Patinated Metal, Brushed Nickel, Brushed or Polished Brass CARCASS: Lacquer, Standard Wood, Premium Wood, High Build Polished Top Coat

 $\begin{bmatrix} 18'' \\ [46] \\ [46] \\ [46] \\ [48] \end{bmatrix}$ 





### KLIPPEN LOUNGE CHAIR

LEGS Standard Metal COM Required: 9 yd COL Required: 162 ft<sup>2</sup>

\_\_\_\_\_32X\*\_\_\_\_\_ [83]

\_\_\_\_\_29%\*\_\_\_\_\_ [75] m

### PADUS DINING SIDE CHAIR

LEGS Standard Metal COM Required: 3.5 yd COL Required: 63 ft<sup>2</sup>





# PADUS DINING HOST CHAIR

LEGS Standard Metal COM Required: 4 yd COL Required: 72 ft<sup>2</sup>

 $\begin{array}{c|c} & & & \\ & & & \\ & & \\ & & \\ & & \\ -\frac{22'}{|56|} - & -\frac{210'}{|55|} - \\ & & \\ & & \\ & & \\ & & \\ & & \\ & & \\ & & \\ & & \\ & & \\ & & \\ & & \\ & & \\ & & \\ & & \\ & & \\ & & \\ & & \\ & & \\ & & \\ & & \\ & & \\ & & \\ & & \\ & & \\ & & \\ & & \\ & & \\ & & \\ & & \\ & & \\ & & \\ & & \\ & & \\ & & \\ & & \\ & & \\ & & \\ & & \\ & & \\ & & \\ & & \\ & & \\ & & \\ & & \\ & & \\ & & \\ & & \\ & & \\ & & \\ & & \\ & & \\ & & \\ & & \\ & & \\ & & \\ & & \\ & & \\ & & \\ & & \\ & & \\ & & \\ & & \\ & & \\ & & \\ & & \\ & & \\ & & \\ & & \\ & & \\ & & \\ & & \\ & & \\ & & \\ & & \\ & & \\ & & \\ & & \\ & & \\ & & \\ & & \\ & & \\ & & \\ & & \\ & & \\ & & \\ & & \\ & & \\ & & \\ & & \\ & & \\ & & \\ & & \\ & & \\ & & \\ & & \\ & & \\ & & \\ & & \\ & & \\ & & \\ & & \\ & & \\ & & \\ & & \\ & & \\ & & \\ & & \\ & & \\ & & \\ & & \\ & & \\ & & \\ & & \\ & & \\ & & \\ & & \\ & & \\ & & \\ & & \\ & & \\ & & \\ & & \\ & & \\ & & \\ & & \\ & & \\ & & \\ & & \\ & & \\ & & \\ & & \\ & & \\ & & \\ & & \\ & & \\ & & \\ & & \\ & & \\ & & \\ & & \\ & & \\ & & \\ & & \\ & & \\ & & \\ & & \\ & & \\ & & \\ & & \\ & & \\ & & \\ & & \\ & & \\ & & \\ & & \\ & & \\ & & \\ & & \\ & & \\ & & \\ & & \\ & & \\ & & \\ & & \\ & & \\ & & \\ & & \\ & & \\ & & \\ & & \\ & & \\ & & \\ & & \\ & & \\ & & \\ & & \\ & & \\ & & \\ & & \\ & & \\ & & \\ & & \\ & & \\ & & \\ & & \\ & & \\ & & \\ & & \\ & & \\ & & \\ & & \\ & & \\ & & \\ & & \\ & & \\ & & \\ & & \\ & & \\ & & \\ & & \\ & & \\ & & \\ & & \\ & & \\ & & \\ & & \\ & & \\ & & \\ & & \\ & & \\ & & \\ & & \\ & & \\ & & \\ & & \\ & & \\ & & \\ & & \\ & & \\ & & \\ & & \\ & & \\ & & \\ & & \\ & & \\ & & \\ & & \\ & & \\ & & \\ & & \\ & & \\ & & \\ & & \\ & & \\ & & \\ & & \\ & & \\ & & \\ & & \\ & & \\ & & \\ & & \\ & & \\ & & \\ & & \\ & & \\ & & \\ & & \\ & & \\ & & \\ & & \\ & & \\ & & \\ & & \\ & \\ & & \\ & & \\ & & \\ & & \\ & & \\ & & \\ & & \\ & & \\ & & \\ & & \\ & & \\ & & \\ & & \\ & & \\ & & \\ & & \\ & & \\ & & \\ & & \\ & & \\ & & \\ & & \\ & & \\ & & \\ & & \\ & & \\ & & \\ & & \\ & & \\ & & \\ & & \\ & & \\ & & \\ & & \\ & & \\ & & \\ & & \\ & & \\ & & \\ & & \\ & & \\ & & \\ & & \\ & & \\ & & \\ & & \\ & & \\ & & \\ & & \\ & & \\ & & \\ & & \\ & & \\ & & \\ & & \\ & & \\ & & \\ & & \\ & & \\ & & \\ & & \\ & & \\ & & \\ & & \\ & & \\ & & \\ & & \\ & & \\ & & \\ & & \\ & & \\ & & \\ & & \\$ 

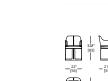




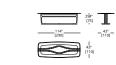
### PADUS DINING TABLE

TOP Inquire for Stone options BASE





Inquire for Metal options







### NYMPH SIDE TABLES

TOP Standard Wood Marble BASE Standard Wood



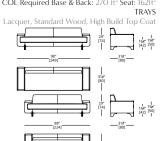


### PHALANX STANDARD SOFAS

### FEET

Hand Patinated Metal, Brushed or Polished Aluminium, Brushed or Polished Brass SMALL STANDARD COM Required Base & Back: 14.5 yd Seat: 8.5yd

COL Required Base & Back: 261 ft<sup>2</sup> Seat: 153 ft<sup>2</sup> STANDARD COM Required Base & Back: 15 yd Seat: 9yd COL Required Base & Back: 270 ft<sup>2</sup> Seat: 162ft<sup>2</sup>



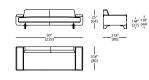




FEET Hand Patinated Metal, Brushed or Polished Aluminum, Brushed or Polished Brass

LOW COM Required Base & Back: 13 yd Seat: 8yd COL Required Base & Back: 234 ft<sup>2</sup> Seat: 144 ft<sup>2</sup> TRAYS

Lacquer, Standard Wood, High Build Top Coat



### SEISMIC COFFEE TABLE

FINISH Marble, Custom Stone





TUYA TÊTE-À-TÊTE & OTTOMAN

COM Required: Base&Back 9.7 yd Seat 6 yd

COM Required: Base 3.5 yd Seat 3.5 yd

COL Required: Base 63 ft<sup>2</sup> Seat 63 ft<sup>2</sup>

COL Required: Base&Back 174.6 ft<sup>2</sup> Seat 108 ft<sup>2</sup>

Ħ

-238"-

15%

488"-

Lacquer, Standard Wood

FEET

LOVE SEAT

OTTOMAN



### TOP

Lacquer, Standard Wood, High Build Polished Top Coat, 30 mm Marble BASE: Standard Metal

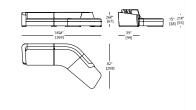





### TUYA SECTIONAL SOFA

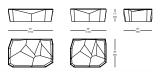
FEET Laquer, Standard Wood COM/L requirement are available on our website or contact our sale representative.

Available in various sectional components. Please, visit our website or contact our sale representative.













## TUYA SECTIONAL BACK SOFA TABLE

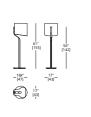
FINISH Lacquer, Standard Wood, Premium Wood, High Build Polished Top Coat

Available in Left or Right version

### ASYMPTOTE FLOOR LAMP

FINISH Hand Patinated Metal







### WESLEY SCONCE

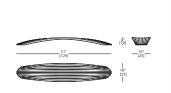
FINISH Hand Patinated Metal



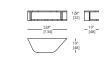




FINISH Tamni Marble

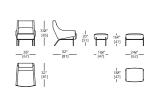






# VISTA LOUNGE CHAIR & OTTOMAN

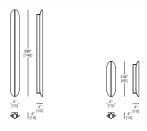
LEGS Standard Metal, Hand Patinated Metal LOUNGE CHAIR COM Required: Body 5.5 yd Arms 4.5 yd COL Required: Body 99 ft² Seat 81 ft² OTTOMAN COM Required: 3.5 yd COL Required: 6.3 ft²



### AARE LONG & SMALL SCONCE

FINISH Standard Metal, Hand Patinated Metal









EBONIZED WALNUT - EW07

NATURAL WALNUT - NWO8



NATURAL CERUSED WALNUT - NCW09







SAHARA OAK - SO17

NATURAL OAK - NO20

AGED OAK - AO26



BLEACHED CERUSED OAK - BCO28





CARBON WALNUT - CW13

DARK WALNUT - DW18



ESPRESSO CERUSED OAK - ECO10



ONYX OAK - 0015



SNOWDRIFT OAK - SDO19



NORDIC OAK - NO16

WOOD | STANDARD WOOD



LONDON FOG OAK - LF01









UMBER EUCALYPTUS - UE14



NATURAL EUCALYPTUS - NE21









GALAXY LACQUER - GLO4



SLATE GREY EUCALYPTUS - SGE25

SILVER EUCALYPTUS -SE23

DUNE LACQUER - DLO2

STERLING LACQUER - SLO5

MIDNIGHT LACQUER - MLO3





BRONZE - SMB30

DARK BRONZE - SMDB31



POLISHED BRASS - SMPB32





BRUSHED BRASS - SMPB33

OBSIDIAN - SMO34



POLISHED ALUMINUM - SMPA38





BRUSHED NICKEL - SMBN35



LIGHT PATINA BRONZE - HPLB36

DARK PATINA BRONZE - HPDB37







EMPERADOR MARBLE

WHITE CARRARA\*

NERO MARQUINA





MAGMA GREY\*

CONSTELLATION BLACK\*

Marble available on select products only. Due to the fluctuations in stock readily available natural stone please confirm selection choice and pricing with your sales representative. Bespoke stone options can be sourced for certain consoles and dining tables, please inquire for further details. \* Available in 30 mm




















































# AP SMOOTH LEATHER







2002-1210

2002-1120





2002-2202

2002-3000





2002-5410

2002-8410



2002-3610

2002-1190



2002-9400



### PHOTOGRAPHY:

Andrew Beasley - Interiors Ryan Forbes - Interiors Dan Kendall - Head shot Tobias Alexander Harvey - Walpaper\* Handmade

Our furniture bears the mark of authenticity.

The authors consent is essential for any kinds of reproduction. Models protected by intellectual property rights.